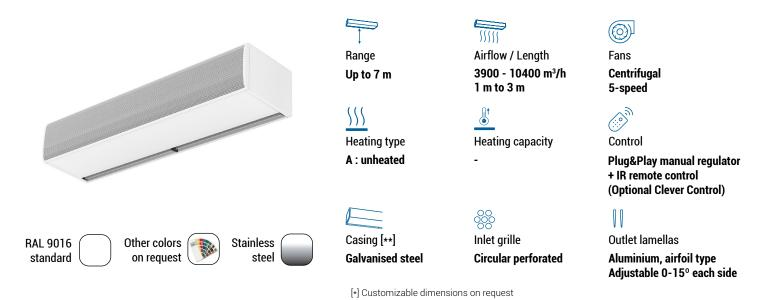
### KOOL BB HIGH PRESSURE STANDARD AIR CURTAINS FOR COMMERCIAL AND INDUSTRIAL DOORS



### **Technical Features**



KOOL BB is a commercial size air curtain with a power equivalent to an industrial unit, with an elegant and timeless design.

This model works with the latest generation of double-inlet centrifugal high efficiency EC fans driven by an external rotor motor, with low noise level and very low consumption. With a large perforated inlet grille avoiding intensive maintenance.

Includes Plug&Play control with 7m RJ45 cable and infrared remote control. Optionally can be regulated with Advanced Clever Control (programmable, automatic, intelligent, compatible with Modbus RTU for BMS).

#### 🛞 AIR ONLY

VG / WITCHTET					
Model	<b>Airflow</b> m³/h	Power Fans 230V~50/60Hz kW	Current Fans 230V~50/60Hz A	Noise Level (5 m) dB(A)	Weight kg
KBB 1000 A	3900	0,921	4,08	67	38
KBB 1500 A	5200	1,228	5,44	67,5	62
KBB 2000 A	7800	1,842	8,16	68	77
KBB 2500 A	9100	2,149	9,52	68,5	93
KBB 3000 A	10400	2,456	10,88	69	106

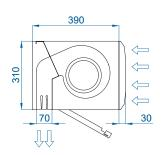


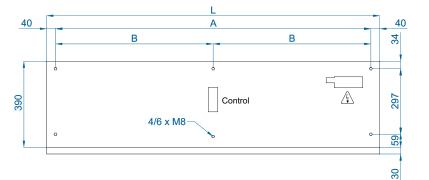
# KOOL BB HIGH PRESSURE STANDARD AIR CURTAINS FOR COMMERCIAL AND INDUSTRIAL DOORS

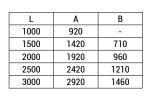


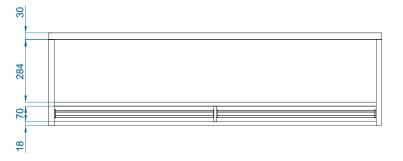


### Dimensions









## **Optional accessories**

#### Supports



Wall rail support

SPWR



Silentblock supports SPANG-SIL / SLB



Suspension cables SPCT



Foot support SPF-KOOL BB (Galv. / SS)

-----

Interface kit IN-NE-II

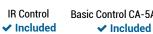


SPJ-KOOL BB (Galv. / SS)

#### Control







Basic Control CA-5AW-IR

Hand-Auto CH-5HW-NE



**Clever Control Kit** 





RJ45 Cable ✓ Included









CAD drawings, BIM files, installation manuals and other documentation



Mechanical door contact MEC-DC

Magnetical door contact **External Temperature** MAG-DC Sensor (Clever Control)